



# **Global Credit Portal®**

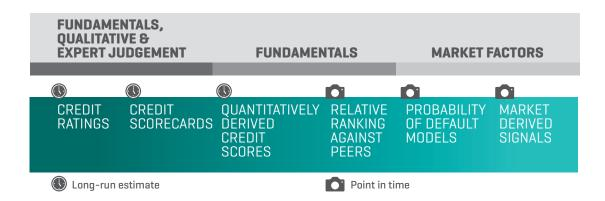
An integrated, Web-based solution supporting your credit risk-driven analysis and decision-making with access to a wide range of capabilities that span the credit spectrum.

......

News. Data. Analysis. Insight. Everything you need to stay on top of risks and opportunities.

# One Solution. Many Capabilities.

- **Evaluate your potential risks** with breaking news stories, opinions, and both longer-term and point-in-time indicators of creditworthiness.
- **Enhance your analysis** with industry snapshots, cross-company comparisons, fixed-income pricing and early-warning signals of credit deterioration.
- **Boost your productivity** with information tailored to your specific interests plus a wide range of analytic tools, graphs and charts to quickly assess the latest developments.



# **RATINGSDIRECT®**

Assess credit risks and capitalize on investment opportunities with Standard & Poor's credit ratings and research, Credit Default Swap (CDS) spreads, S&P Capital IQ Market Derived Signals, and credit-adjusted fundamentals.

# **CREDIT HEALTH PANEL**

See how risky a company is and how it's performing relative to other rated and unrated companies with a quick and transparent way to evaluate cash generation capabilities, operational risks, and ability to service debt.

# **RISK-TO-PRICE®**

Review how well U.S. and European corporate bonds may be compensating their owners, through yield, for embedded market and credit risks.

# **VALUATIONS**

Improve your fund reporting, calculate Net Asset Value [NAV] and enhance portfolio monitoring with independent end-ofday pricing opinions for global fixed income securities and hard-to-price instruments, along with historical valuations and terms & conditions data.

# World Class Support

Customer satisfaction rate of 90%+ on incident-based feedback\*

\*Results from 2011

# RatingsDirect®

Access actionable market intelligence and risk analytics based on Standard & Poor's extensive global credit ratings and research.

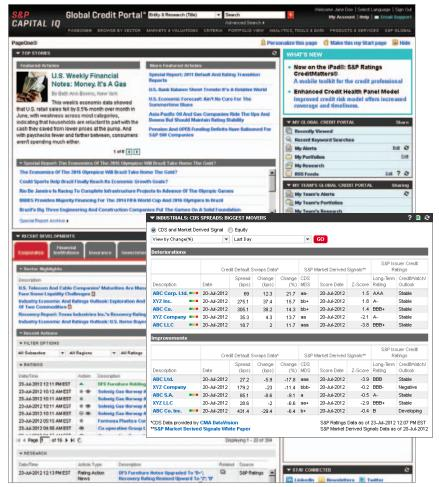
- Get aggregated intelligence at the sector, sub-sector and industry level.
- Conduct deep dives at the entity, instrument, deal and security level.
- View dynamic ratings distribution and migration charts.
- Evaluate ratings history dating back to 1922.
- Obtain early-warning signals that compare key fundamental ratings to Market Derived Signals that incorporate daily pricing information from the CDS marketplace.
- Access extensive structured finance content including performance data and Presale Reports with initial collateral characteristics.
- Review daily estimates of the probability of default for over 31,000 public companies globally.
- Personalize views, integrate third-party feeds, share information with colleagues and receive email alerts.

You can also access **CreditStats Direct** for Financial Institutions, U.S. Public Finance and Corporates—a powerful feature that offers robust comparison tools, customized filters and financial data reports. CreditStats Direct for Financial Institutions provides direct access to credit-adjusted financial statement information for more than 600 global banks. CreditStats Direct for U.S. Public Finance provides reported financial statement information for over 10,000 key public finance issuers.

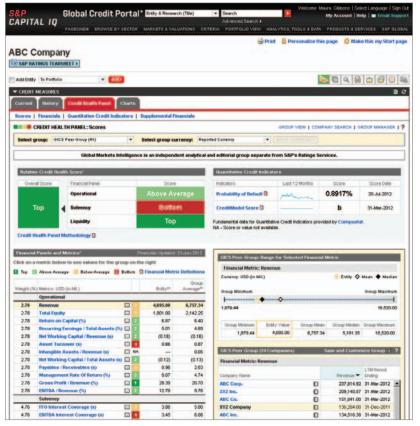
# Credit Health Panel

Analyze the relative credit quality of customers, suppliers, peers and other groups of rated and unrated companies with a comparison of 24 financial metrics per company—plus an overall company score.

- Review relative cash generation capabilities, operational risks and ability to service debt based on normalized financial data across accounting practices and currencies.
- Access results for approximately 31,000 global listed non-financial companies including over 27,000 that are not rated by Standard & Poor's analysts.
- Create customized comparison groups that can include up to 100 companies.
- Monitor changes in performance and rankings among group members with powerful heat maps.
- Gain additional insights with probability of default [PD] and quantitatively-derived ratings estimates.



For illustrative purposes only.



For illustrative purposes only

# Risk-to-Price®

Evaluate relative risk and value in corporate credit markets with daily Risk-to-Price (R2P) scores created for U.S. and European bonds based on their PD, optionadjusted spread (OAS), and volatility.

- Access R2P scores for approximately 8,500 rated and unrated, non-variable rate bonds of publiclyheld companies priced daily by Standard & Poor's Securities Evaluations, Inc. (SPSE)¹ with duration of greater than one year and par value greater or equal to \$50 million.
- View R2P scores divided into quartiles to provide a rank order assessment.
- Filter the bonds by quartile, OAS, duration, PD, yield, Standard & Poor's credit rating, maturity, and more using a powerful screening tool.
- Input your own portfolios into the Global Credit
  Portal to view the R2P scores and rankings on your
  holdings over different time periods to gain insight
  on your credit risk-adjusted yield.
- Read daily commentaries on credits the R2P team believes may be mispriced and could be subject to further scrutiny by the market.

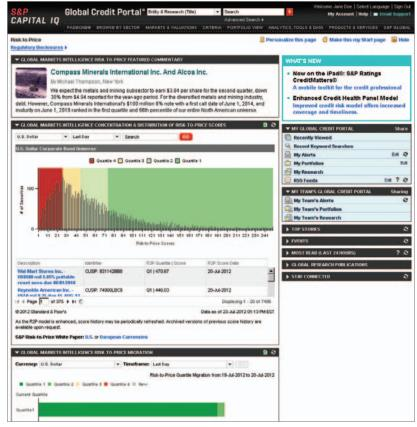
# **Valuations**

Obtain end-of-day pricing opinions on over three million global fixed income instruments—from simple to complex—provided by SPSE.

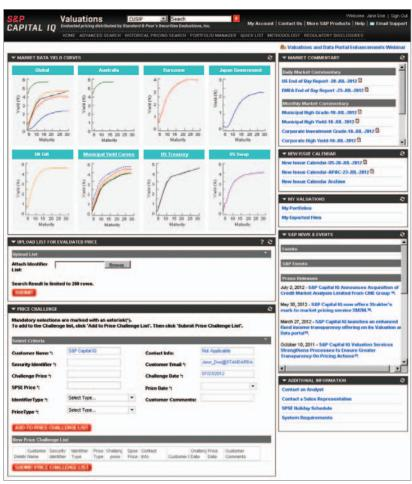
- Access pricing for U.S. municipals (taxable and non-taxable), U.S. and European structured finance securities, U.S. agencies and treasuries, syndicated loans, Certificates of Deposit and swaps.
- Obtain up-to-date market prices and yield curves, historical bond valuations and a built-in price challenge tool.
- Get increased transparency on pricing inputs and assumptions for structured finance securities, where available.
- Do one-by-one look-up using any industry-issued identifier, or search by criteria such as rating, coupon and prepayment speed.
- Gain direct access to pricing analysts to discuss factors used in the evaluation process.

Our valuation services can also support timely processing, reporting and analysis with detailed terms and conditions data on more than 3 million global corporate, government and agency securities and U.S. municipals.

<sup>1</sup> Valuations provided by Standard & Poor's Securities Evaluations, Inc. (SPSE) which is a part of S&P Capital IQ and a registered investment adviser with the United States Securities and Exchange Commission.



For illustrative purposes only.



For illustrative purposes only.

# **Global Credit Portal®**

Supporting your credit risk-driven analysis and decision-making with access to a wide range of capabilities that span the credit spectrum.

# Support and Training

Highly experienced S&P Capital IQ client service representatives are available to assist you 24 hours a day during the global business week through live online help, e-mail, an online tutorial and by phone via a subscriber hotline. We also offer complimentary interactive Web conferences and customized in-person training sessions to meet your business needs.

### **CONTACT US**

For more information, visit us at www.spcapitaliq.com/ratingsdirect or call:

# **Americas**

+1 212 438 7280

# Australia

+61 1300 792 553

# Europe

+44 20 7176 7176

# **Hong Kong**

+852 2533 3535

### Japan

+81 3 4550 8711

### **Singapore**

+65 6239 6316

Copyright @ 2012 by Standard & Poor's Financial Services LLC, a subsidiary of The McGraw-Hill Companies, Inc. All rights reserved.

No content (including ratings, credit-related analyses and data, model, software or other application or output therefrom) or any part thereof (Content) may be modified, reverse engineered, reproduced or distributed in any form by any means, or stored in a database or retrieval system, without the prior written permission of Standard & Poor's Financial Services LLC or its affiliates (collectively, S&P). The Content shall not be used for any unlawful or unauthorized purposes. S&P and any third-party providers, as well as their directors, officers, shareholders, employees or agents (collectively S&P Parties) do not guarantee the accuracy, completeness, timeliness or availability of the Content. S&P Parties are not responsible for any errors or omissions [negligent or otherwise], regardless of the cause, or for the results obtained from the use of the Content, or for the security or maintenance of any data input by the user. The Content is provided on an "as is" basis. S&P PARTIES DISCLAIM ANY AND ALL EXPRESS OR IMPLIED WARRANTIES, INCLUDING, BUT NOT LIMITED TO, ANY WARRANTIES OF MERCHANTABILITY OR FITNESS FOR A PARTICULAR PURPOSE OR USE, FREEDOM FROM BUGS, SOFTWARE ERRORS OR DEFECTS, THAT THE CONTENT'S FUNCTIONING WILL BE UNINTERRUPTED OR THAT THE CONTENT WILL OPERATE WITH ANY SOFTWARE OR HARDWARE CONFIGURATION. In no event shall S&P Parties be liable to any party for any direct, incidental, exemplary, compensatory, punitive, special or consequential damages, costs, expenses, legal fees, or losses (including, without limitation, lost income or lost profits and opportunity costs or losses caused by negligence) in connection with any use of the Content even if advised of the possibility of such damages.

Credit-related and other analyses, including ratings, and statements in the Content are statements of opinion as of the date they are expressed and not statements of fact. SEP's opinions, analyses and rating acknowledgment decisions (described below) are not recommendations to purchase, hold, or sell any securities or to make any investment decisions, and do not address the suitability of any security. SEP assumes no obligation to update the Content following publication in any form or format. The Content should not be relied on and is not a substitute for the skill, judgment and experience of the user, its management, employees, advisors and/or clients when making investment and other business decisions. SEP does not act as a fiduciary or an investment advisor except where registered as such. While SEP has obtained information from sources it believes to be reliable, SEP does not perform an audit and undertakes no duty of due diligence or independent verification of any information it reserves.

To the extent that regulatory authorities allow a rating agency to acknowledge in one jurisdiction a rating issued in another jurisdiction for certain regulatory purposes, S& P reserves the right to assign, withdraw or suspend such acknowledgement at any time and in its sole discretion. S&P Parties disclaim any duty whatsoever arising out of the assignment, withdrawal or suspension of an acknowledgment as well as any liability for any damage alleged to have been suffered on account thereof.

S&P keeps certain activities of its business units separate from each other in order to preserve the independence and objectivity of their respective activities. As a result, certain business units of S&P may have information that is not available to other S&P business units. S&P has established policies and procedures to maintain the confidentiality of certain non-public information received in connection with each analytical process.

S&P may receive compensation for its ratings and certain analyses, normally from issuers or underwriters of securities or from obligors. S&P reserves the right to disseminate its opinions and analyses. S&P's public ratings and analyses are made available on its Web sites, www.standardandpoors.com, and www.ratingsdirect.com and www.globalcreditportal.com, and may be distributed through other means, including via S&P publications and third-party redistributors. Additional information about our ratings fees is available at www.standardandpoors.com/usratingsfees.

STANDARD & PODR'S, S&P, RatinosDirect, Global Credit Portal, and Risk-to-Price are registered trademarks of Standard & Poor's Financial Services LLC.